6.6 Construction Alternates

HEALTH & FITNESS

KITCHEN / SERVERY

SPECIAL EDUCATION

VERTICAL CIRCULATION

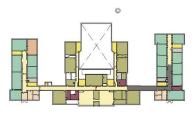
VOCATIONAL & TECHNOLOGY

PHYSICAL EDUCATION & SPORT SUPPORT

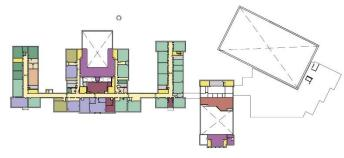


PROGRAM PLAN LEGEND

- ADMINISTRATION / GUIDANCE / STUDENT SERVICES / NURSE BUILDING EQUIPMENT
- **CAFETERIA & CIRCULATION**
- CHAPTER 74
- **CLASSROOM & GENERAL EDUCATION SUPPORT**
- COMMUNITY USE
- CUSTODIAL / MAINTENANCE / STORAGE



LEVEL 4 SCALE: 1" = 160'-0"



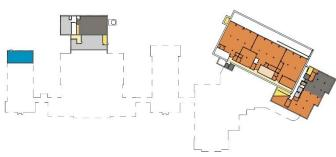
Alt 0 &1

Alternative 0 - Code **Upgrade & Repair Only**

Alternative 1 - Full Gut Renovation, No New Additions

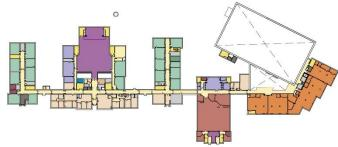
Both Alternatives Involve Phased Construction



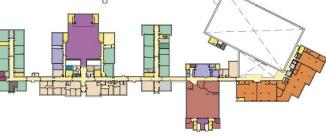


LOWER LEVEL PLAN SCALE: 1" = 160'-0"





LEVEL 2 SCALE: 1" = 160'-0"







6.6 Construction Alternates



Alternate 0

PROS

- Cost
- Duration

CONS

- The completed construction would not accommodate the current or future curriculum.
- No space or flexibility is provided for the projected growth in student population.



6.6 Construction Alternates



Alternate 1

PROS

- Cost
- Completely renewed school with modern & functional systems
- Potential for improved energy conservation and lower operating costs
- Some response to current educational programming needs

CONS

- Neither current nor future curriculum are fully accommodated.
- Neither space nor flexibility provided for the projected growth in student population.
- Less potential for meeting community design and image goals given the ability to only refresh the existing exterior envelope.
- Complicated construction phasing
- Long construction duration
- Swing space is required
- Internal and external construction congestion

